

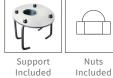


## REF. AF-24.1

Waterfall in stainless steel AISI 316L (Marine quality) and fiberglass structure. Satin finish.



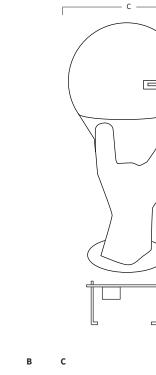








Connection



300

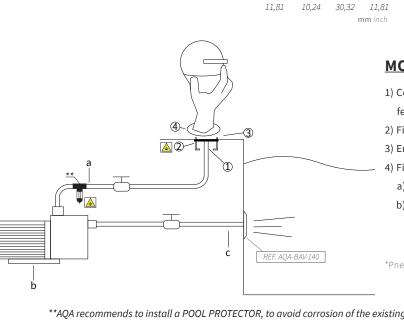
a' A a' 300

260 770 11,81 10,24

**MOUNTING SYSTEM** 

- 1) Connect the water intake to the support wih  $1 \frac{1}{2}$ " female fitting.
- 2) Fix the earth connection to the support.
- 3) Embed the support to get the platen at ground level.
- 4) Fix the waterfall with the nuts (included).
  - a) Impulsion tube 2" (Ø63mm).
  - b) Self-priming pump:
  - AF-24.1: 0,80hp 10,5m<sup>3</sup>/h (Ref.AQA-B10).
  - c) Suction tube 2" (Ø63mm).

\*Pneumatic or electrc button to be defined in work.



\*\*AQA recommends to install a POOL PROTECTOR, to avoid corrosion of the existing stainless steel elements in the pool.