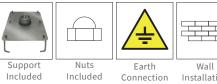


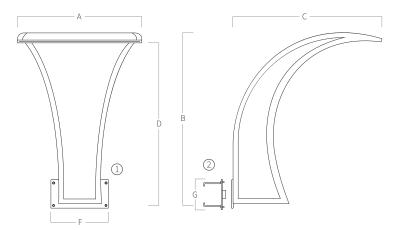


## REF. **106P**

Waterfall in stainless steel AISI 316L (Marine quality). Polished or satin finish.

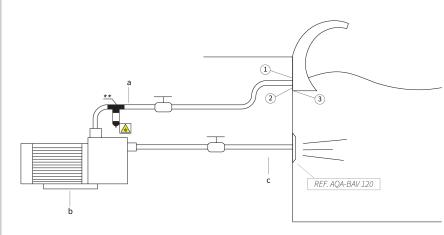








1 Nuts to fix waterfall. (2) Support to embed in the wall.



## **MOUNTING SYSTEM**

- 1) Connect the water intake to the support with 2" female fitting.
- 2) Fix the earth connection to the support.
- 3) Embed the support to get the platen at the wall and fix the waterfall with the nuts.
  - a) Impulsion tube 2" (Ø63mm).
- b) Self-priming pump:
  - 106P (500) 1,5hp 21,5m3/h (Ref. AQA-B21).
- c) Suction tube 2" (Ø63mm).

\*Pneumatic or electric button to be defined in work.

\*\*AQA recommends to install a POOL PROTECTOR to avoid corrosion of the existing stainless steel elements in the pool.